

SPILLO 1 ROD SURFACE

D42034-

base number

Color	Finish
Temperature	Options

1.To build a product code in our configurator select the specify button on the base model # product page

2. To build a manual product code on this datasheet choose from the options listed below in blue font and add the suffix to the base model #

GENERAL

Series: Spillo	
Subseries: Spillo 1 Rod	
Brand: Icone	
Division: Design	
Mounting Type: Surface	
Mounting Location: Wall	
Subcategory: Ambient	

Mounting Type: Surface
Mounting Location: Wall
Subcategory: Ambient
PHYSICAL
Shape: Rectangle
Width (mm): 32
Width (in): 1 1/4
Height (mm): 500
Height (in): 19 11/16
Extension (mm): 460
Extension (in): 18 ½
Light Distribution: Direct / Indirect
Fixture Finish: WHI / WHC / BLK / BGD
Fixture Material: Brass
ELECTRICAL

ELECTRICAL	
Lamp Type: LED	
Total Output Wattage (W): 4.8	
Dimming: Non-Dimmable	
Driver Included: Yes	
Driver Location: Integrated	
Driver Type: Constant Voltage - 120Vac	
Driver Class: Class 2	
Input Voltage (V): Universal	
Output Voltage (V): 12	
Upon Request: (Not included - see components) Remote: 0-10Vdc	

LED

Color Temperature (°K): 2700 / 3000	
Nominal Lumen (lm): 440	
CRI: >90 CRI	
Lamp Life (hrs): 50000	

OPTICAL

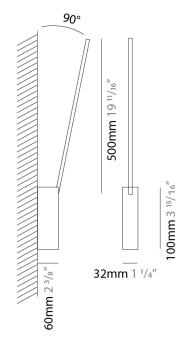
Adjustability: Tilt 90°

RATINGS AND CERTIFICATIONS

Certified By: Certified for North American Standards

PROJECT		
TYPE		
SPECIFIER		
QUANTITY		
DATE		









SPILLO 1 ROD SURFACE

D42034-

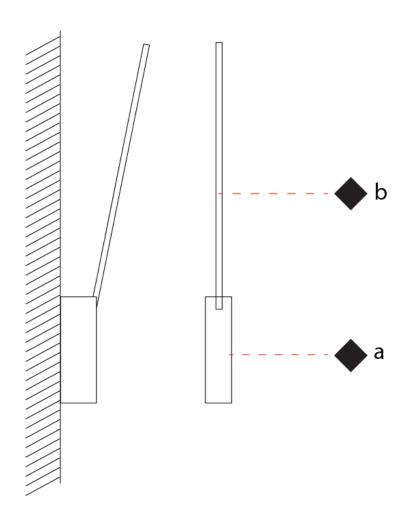
PROJECT

TYPE

SPECIFIER

QUANTITY

DATE





ZANEEN_®

SPILLO 1 ROD RECESSED

D46006-	-	
base number	Color	

ber Color Finish Temperature Options

1.To build a product code in our configurator select the specify button on the base model # product page

2. To build a manual product code on this datasheet choose from the options listed below in blue font and add the suffix to the base model #

GENERAL

Series: Spillo	
Subseries: Spillo 1 Rod	
Brand: Icone	
Division: Design	
Mounting Type: Recessed	
Mounting Location: Wall	
Subcategory: Ambient	

Mounting Type: Recessed
Mounting Location: Wall
Subcategory: Ambient
PHYSICAL
Shape: Rectangle
Width (mm): 33
Width (in): 1 ⁵ / ₁₆
Height (mm): 426
Height (in): 16 ³ / ₄
Min. Recessing Depth (mm): 30
Min. Recessing Depth (in): 1 ¾
Light Distribution: Adjustable
Fixture Finish: WHI / BLK / CHR / BGD
Fixture Material: Brass
FIECTDICAL

ELECTRICAL
Lamp Type: LED
Total Output Wattage (W): 4.8
Dimming: 0-10V Dimming
Driver Included: No
Driver Location: Remote
Driver Type: Constant Voltage - 120Vac
Driver Class: Class 2
Input Voltage (V): 120
Output Voltage (V): 12
Upon Request: (Not included, see components) 0-10Vdc dimming / 277Vac

LED

Color Temperature (°K): 2700 / 3000
Nominal Lumen (lm): 440
CRI: >90 CRI
Lamp Life (hrs): 50000

OPTICAL

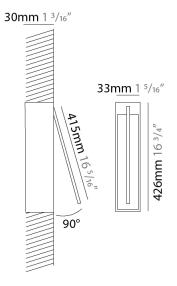
Adjustability: Tilt 120°

RATINGS AND CERTIFICATIONS

Certified By: Certified for North American Standards

PROJECT		
TYPE		
SPECIFIER		
QUANTITY		
DATE		



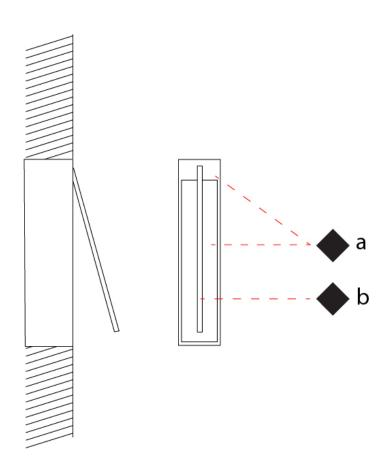






D46006-

PROJECT	
YPE	_
PECIFIER	_
QUANTITY	_
DATE	_





SPILLO 1 ROD RECESSED

D46008	i-	-
hase number	Color	Finish

Temperature Options

1.To build a product code in our configurator select the specify button on the base model # product page

2. To build a manual product code on this datasheet choose from the options listed below in blue font and add the suffix to the base model #

GENERAL

Series: Spillo	
Subseries: Spillo 1 Rod	
Brand: Icone	
Division: Design	
Mounting Type: Recessed	
Mounting Location: Wall	
Subcategory: Ambient	

Mounting Location: Wall	
Subcategory: Ambient	
PHYSICAL	
Shape: Rectangle	
Width (mm): 33	
Width (in): 1 5/16	
Height (mm): 626	
Height (in): 24 ½	
Min. Recessing Depth (mm): 30	
Min. Recessing Depth (in): 1 ¾	
Light Distribution: Adjustable	
Fixture Finish: WHI / BLK / CHR / BGD	
Fixture Material: Brass	
FLECTRICAL	

ELECTRICAL
Lamp Type: LED
Total Output Wattage (W): 7.92
Dimming: 0-10V Dimming
Driver Included: No
Driver Location: Remote
Driver Type: Constant Voltage - 120Vac
Driver Class: Class 2
Input Voltage (V): 120
Output Voltage (V): 12
Upon Request: (Not included, see components) 0-10Vdc dimming / 277Vac

LED

Color Temperature (°K): 2700 / 3000
Nominal Lumen (lm): 660
CRI: >90 CRI
Lamp Life (hrs): 50000

OPTICAL

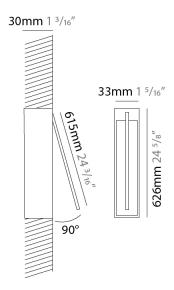
Adjustability: Tilt 120°

RATINGS AND CERTIFICATIONS

Certified By: Certified for North American Standards
IP rating: IP20

PROJECT	
ТҮРЕ	
SPECIFIER	
QUANTITY	
DATE	



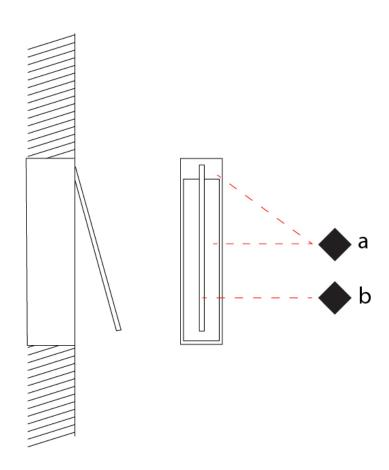






D46008-

PROJECT	
ТҮРЕ	
SPECIFIER	
QUANTITY	
DATE	





SPILLO 1 ROD RECESSED

D46009-

base number

1.To build a product code in our configurator select the specify button on the base model # product page

2. To build a manual product code on this datasheet choose from the options listed below in blue font and add the suffix to the base model #

GENERAL

Series: Spillo	
Subseries: Spillo 1 Rod	
Brand: Icone	
Division: Design	
Mounting Type: Recessed	
Mounting Location: Wall	
Subcategory: Ambient	

Mounting Location: Wall
Subcategory: Ambient
PHYSICAL
Shape: Rectangle
Width (mm): 33
Width (in): 1 ⁵ / ₁₆
Height (mm): 826
Height (in): 32 ½
Min. Recessing Depth (mm): 30
Min. Recessing Depth (in): 1 $\frac{3}{16}$
Light Distribution: Adjustable
Fixture Finish: WHI / BLK / CHR / BGD
Fixture Material: Brass

ELECTRICAL	ı
Lamp Type: LED	1
Total Output Wattage (W): 10.56	
Dimming: 0-10V Dimming	Ī
Driver Included: No	i
Driver Location: Remote	Ī
Driver Type: Constant Voltage - 120Vac	į
Driver Class: Class 2	Ī
Input Voltage (V): 120	i
Output Voltage (V): 12	(
Upon Request: (Not included, see components) 0-10Vdc dimming /	

LED

Color Temperature (°K): 2700 / 3000	
Nominal Lumen (lm): 880	
CRI: >90 CRI	
Lamp Life (hrs): 50000	

OPTICAL

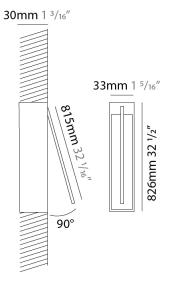
Adjustability: Tilt 120°

RATINGS AND CERTIFICATIONS

Certified By: Certified for North American Standards

PROJECT	
ТҮРЕ	
SPECIFIER	
QUANTITY	
DATE	



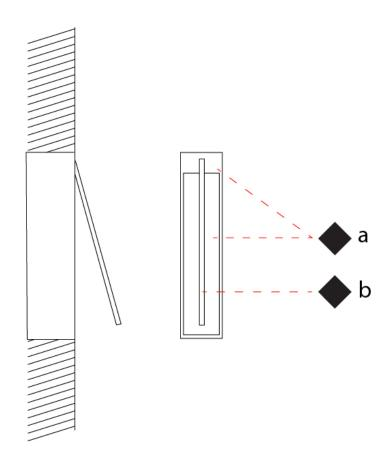






D46009-

ROJECT	
YPE	
PECIFIER	_
QUANTITY	_
ATE	





SPILLO 1 ROD RECESSED

D46014-

base number

Temperature Options

1.To build a product code in our configurator select the specify button on the base model # product page

2. To build a manual product code on this datasheet choose from the options listed below in blue font and add the suffix to the base model #

GENERAL

Series: Spillo Subseries: Spillo 1 Rod Brand: Icone Division: Design Mounting Type: Recessed Mounting Location: Wall Subcategory: Ambient

PHYSICAL Shape: Rectangle Width (mm): 50 Width (in): 1 15/16 Height (mm): 400 Height (in): 15 3/4 Light Distribution: Adjustable Fixture Finish: WHI / BLK / CHR / BGD Fixture Material: Brass

ELECTRICAL

Lamp Type: LED Total Output Wattage (W): 4.8 Dimming: 0-10V Dimming Driver Included: No Driver Location: Remote Driver Type: Constant Voltage - 120Vac Driver Class: Class 2 Input Voltage (V): 120 Output Voltage (V): 12 Upon Request: (Not included, see components) 0-10Vdc dimming / 277Vac

Color Temperature (°K): 2700 / 3000

Nominal Lumen (lm): 440 CRI: >90 CRI Lamp Life (hrs): 50000

OPTICAL

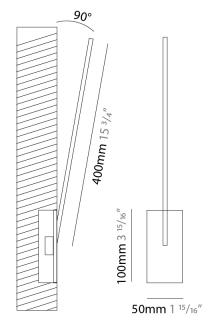
Adjustability: Tilt 120°

RATINGS AND CERTIFICATIONS

Certified By: Certified for North American Standards





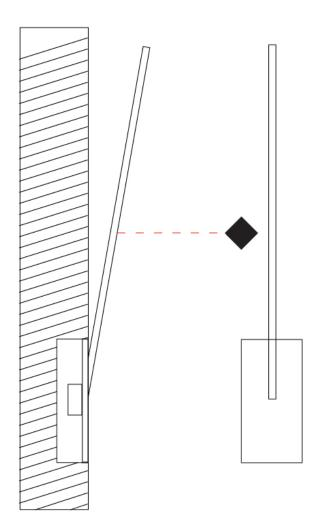






D46014-

PROJECT		
TYPE		
SPECIFIER		
QUANTITY		
DATE		





SPILLO 1 ROD RECESSED

D46015-

base number

Color	Finish
Temperature	Options

1.To build a product code in our configurator select the specify button on the base model # product page

2. To build a manual product code on this datasheet choose from the options listed below in blue font and add the suffix to the base model #

GENERAL

Series: Spillo	
Subseries: Spillo 1 Rod	
Brand: Icone	
Division: Design	
Mounting Type: Recessed	
Mounting Location: Wall	
Subcategory: Ambient	

PHYSICAL	
Shape: Rectangle	
Width (mm): 50	
Width (in): 1 15/16	
Height (mm): 500	
Height (in): 19 11/16	
Light Distribution: Adjustable	
Fixture Finish: WHI / BLK / CHR / BGD	
Fixture Material: Brass	

ELECTRICAL

ELECTRICAL
Lamp Type: LED
Total Output Wattage (W): 6.6
Dimming: 0-10V Dimming
Driver Included: No
Driver Location: Remote
Driver Type: Constant Voltage - 120Vac
Driver Class: Class 2
Input Voltage (V): 120
Output Voltage (V): 12
Upon Request: (Not included, see components) 0-10Vdc dimming / 277Vac

LED

Color Temperature (°K): 2700 / 3000	
Nominal Lumen (lm): 550	
CRI: >90 CRI	
Lamp Life (hrs): 50000	

OPTICAL

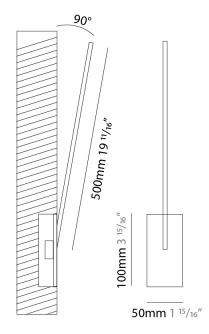
Adjustability: Tilt 120°

RATINGS AND CERTIFICATIONS

Certified By: Certified for North American Standards





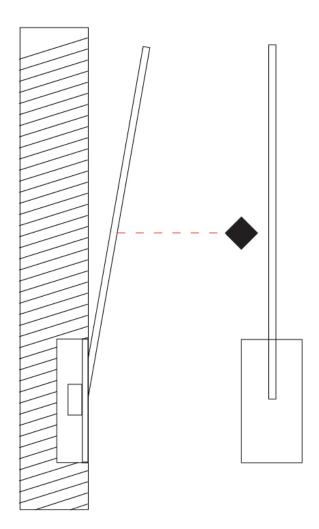






D46015-

PROJECT
ГҮРЕ
SPECIFIER
QUANTITY
DATE





SPILLO 1 ROD RECESSED

D	4	6	n	1	6-

base number

1.To build a product code in our configurator select the specify button on the base model # product page

2. To build a manual product code on this datasheet choose from the options listed below in blue font and add the suffix to the base model #

GENERAL

Series: Spillo	
Subseries: Spillo 1 Rod	
Brand: Icone	
Division: Design	
Mounting Type: Recessed	
Mounting Location: Wall	
Subcategory: Ambient	

PHISICAL	
Shape: Rectangle	
Width (mm): 50	
Width (in): 1 15/16	
Height (mm): 600	
Height (in): 23 ½	
Light Distribution: Adjustable	
Fixture Finish: WHI / BLK / CHR / BGD	
Fixture Material: Brass	

ELECTRICAL
Lamp Type: LED
Total Output Wattage (W): 7.92
Dimming: 0-10V Dimming
Driver Included: No
Driver Location: Remote
Driver Type: Constant Voltage - 120Vac
Driver Class: Class 2
Input Voltage (V): 120
Output Voltage (V): 12
Upon Request: (Not included, see components) 0-10Vdc dimming /

277Vac

LED

Color Temperature (°K): 2700 / 3000

Nominal Lumen (lm): 660	
CRI: >90 CRI	
Lamp Life (hrs): 50000	

OPTICAL

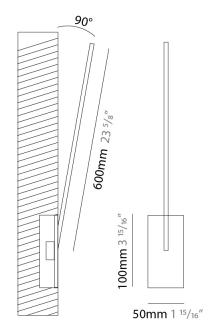
Adjustability: Tilt 120°

RATINGS AND CERTIFICATIONS

Certified By: Certified for North American Standards











D46016-

PROJECT	
ТҮРЕ	_
SPECIFIER	_
QUANTITY	_
DATE	_





SPILLO 1 ROD RECESSED

D46018-

base number

Color	Finish
Temperature	Options

1.To build a product code in our configurator select the specify button on the base model # product page

2. To build a manual product code on this datasheet choose from the options listed below in blue font and add the suffix to the base model #

GENERAL

Series: Spillo	
Subseries: Spillo 1 Rod	
Brand: Icone	
Division: Design	
Mounting Type: Recessed	
Mounting Location: Wall	
Subcategory: Ambient	

PHYSICAL

PHISICAL
Shape: Rectangle
Width (mm): 50
Width (in): 1 15/16
Height (mm): 800
Height (in): 31 ½
Light Distribution: Adjustable
Fixture Finish: WHI / BLK / CHR / BGD
Fixture Material: Brass

ELECTRICAL
Lamp Type: LED
Total Output Wattage (W): 10.56
Dimming: 0-10V Dimming
Driver Included: No
Driver Location: Remote
Driver Type: Constant Voltage - 120Vac
Driver Class: Class 2
Input Voltage (V): 120
Output Voltage (V): 12
Upon Request: (Not included, see components) 0-10Vdc dimming /

277Vac LED

Color Temperature (°K): 2700 / 3000

00to: 1 cpc: ata. c (1.): 2100 / 0000	
Nominal Lumen (lm): 880	
CRI: >90 CRI	
Lamp Life (hrs): 50000	

OPTICAL

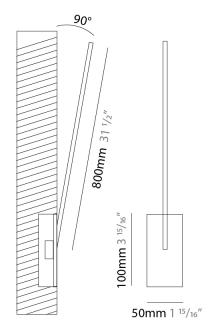
Adjustability: Tilt 120°

RATINGS AND CERTIFICATIONS

Certified By: Certified for North American Standards





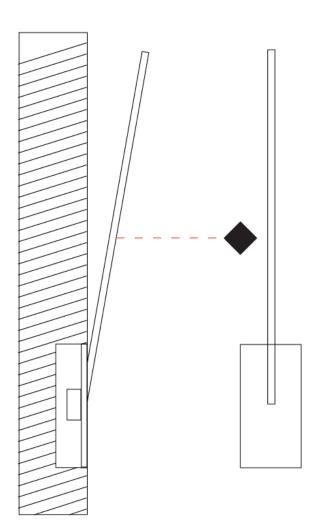






D46018-

PROJECT		
TYPE		
SPECIFIER		
QUANTITY		
DATE		





SPILLO 1 ROD RECESSED

D46023-

base number

Color	Finish
Temperature	Options

1.To build a product code in our configurator select the specify button on the base model # product page

2. To build a manual product code on this datasheet choose from the options listed below in blue font and add the suffix to the base model #

GENERAL

~-··	
Series: Spillo	
Subseries: Spillo 1 Rod	
Brand: Icone	
Division: Design	
Mounting Type: Recessed	
Mounting Location: Wall	
Subcategory: Ambient	

PHYSICAL	
Shape: Rectangle	
Width (mm): 50	
Width (in): 1 15/16	
Height (mm): 500	
Height (in): 19 11/16	
Light Distribution: Adjustable	
Fixture Finish: WHI / BLK / CHR / BGD	
Fixture Material: Brass	

FI FCTRICAL

ELECTRICAL
Lamp Type: LED
Total Output Wattage (W): 6.6
Dimming: 0-10V Dimming
Driver Included: No
Driver Location: Remote
Driver Type: Constant Voltage - 120Vac
Driver Class: Class 2
Input Voltage (V): 120
Output Voltage (V): 12
Upon Request: (Not included, see components) 0-10Vdc dimming /

LED

Color Temperature (°K): 2700 / 3000 Nominal Lumen (lm): 550 CRI: >90 CRI


Lamp Life (hrs): 50000

OPTICAL

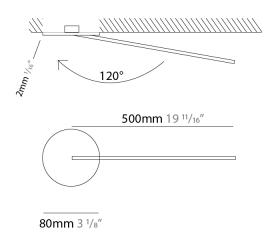
Adjustability: Tilt 120°

RATINGS AND CERTIFICATIONS

Certified By: Certified for North American Standards





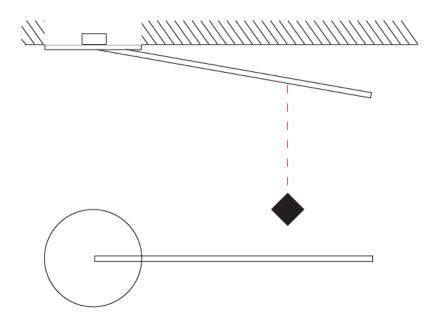






D46023-

PROJECT	
TYPE	
SPECIFIER	
QUANTITY	
DATE	





SPILLO 1 ROD RECESSED

D46024-

base number

Color	Finish
Temperature	Options

1.To build a product code in our configurator select the specify button on the base model # product page

2. To build a manual product code on this datasheet choose from the options listed below in blue font and add the suffix to the base model #

GENERAL

Series: Spillo	
Subseries: Spillo 1 Rod	
Brand: Icone	
Division: Design	
Mounting Type: Recessed	
Mounting Location: Wall	
Subcategory: Ambient	

PHYSICAL	
Shape: Rectangle	
Width (mm): 50	
Width (in): 1 15/16	
Height (mm): 600	
Height (in): 23 ⁵ / ₈	
Light Distribution: Adjustable	
Fixture Finish: WHI / BLK / CHR / BGD	
Fixture Material: Brass	

FI FCTRICAL

ELECTRICAL
Lamp Type: LED
Total Output Wattage (W): 7.92
Dimming: Non-Dimmable
Driver Included: No
Driver Location: Remote
Driver Type: Constant Voltage - 120Vac
Driver Class: Class 2
Input Voltage (V): 120
Output Voltage (V): 12
Upon Request: (Not included, see components) 0-10Vdc dimming / 277Vac

LED	
Color Temperature (°K): 2700 / 3000	
Nominal Lumen (lm): 660	
CRI: >90 CRI	
Lamp Life (hrs): 50000	
OPTICAL	

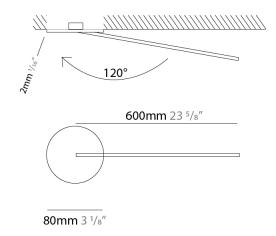
Adjustability: Tilt 120°

RATINGS AND CERTIFICATIONS
Certified By: Certified for North American Standards

Certified By: Certified for North American Standards	
IP rating: IP20	





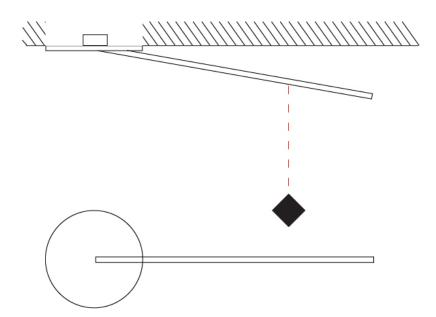






D46024-

PROJECT	
ТҮРЕ	_
SPECIFIER	_
QUANTITY	_
DATE	_





SPILLO 1 ROD RECESSED

_	_		_	_
n	л		רו	_
v	41	บบ	ız	J-

base number

Color	Finish
Temperature	Options

1.To build a product code in our configurator select the specify button on the base model # product page

2. To build a manual product code on this datasheet choose from the options listed below in blue font and add the suffix to the base model #

GENERAL

Series: Spillo	
Subseries: Spillo 1 Rod	
Brand: Icone	
Division: Design	
Mounting Type: Recessed	
Mounting Location: Wall	
Subcategory: Ambient	

PHYSICAL
Shape: Rectangle
Width (mm): 50
Width (in): 1 15/16
Height (mm): 800
Height (in): 31 ½
Light Distribution: Adjustable
Fixture Finish: WHI / BLK / CHR / BGD
Fixture Material: Brass

FI FCTRICAL

ELECTRICAL
Lamp Type: LED
Total Output Wattage (W): 10.56
Dimming: 0-10V Dimming
Driver Included: No
Driver Location: Remote
Driver Type: Constant Voltage - 120Vac
Driver Class: Class 2
Input Voltage (V): 120
Output Voltage (V): 12
Upon Request: (Not included, see components) 0-10Vdc dimming / 277Vac

LED


Color Temperature (°K): 2700 / 3000
Nominal Lumen (lm): 880
CRI: >90 CRI
Lamp Life (hrs): 50000

OPTICAL

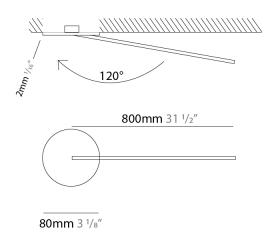
Adjustability: Tilt 120°

RATINGS AND CERTIFICATIONS

Certified By: Certified for North American Standards
IP rating: IP20





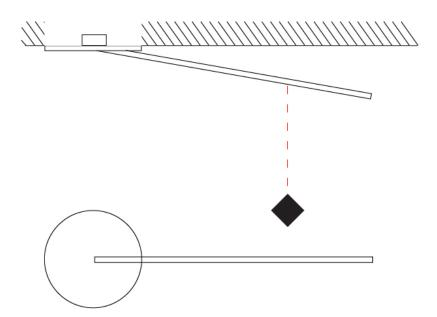






D46025-

PROJECT	
TYPE	
SPECIFIER	
QUANTITY	
DATE	








SPILLO

PROJECT
TYPE
SPECIFIER
QUANTITY
DATE

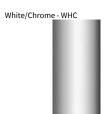
Fixture Finish

White - WHI









Digital: Not all screens are calibrated the same, and therefore, colors will appear differently between screens. **Physical:** When texture is involved, there will be variations in color, character and tone within a product series and between product families.





SPILLO

PROJECT		
TYPE		
SPECIFIER		
QUANTITY		
DATE		

LEGEND

↓ fl	Andrewski historical and the second second				
	loor-mounted	¥	pivotable	⊛	special LED (upon request) RGB, RGBW, tunable, gold+, meat+, art+, fashion+
↗ w	wall and ceiling: recessed and surface mounted	S	rotating	0	warm dim / natural dimming LED
↑ ce	ceiling-mounted and wall-mounted	Œ	illuminate tilted	0	rechargeable battery powered
$\rightarrow w$	wall-mounted	T	color of suspension cable	71400	fixture with natural vivid LED (upon request)
Y 0	omni-directional light distribution		length of suspension cable	CRI	color rendering index
∆ d	direct light distribution		reflector degree selection	(K)	color temperature
d	direct/indirect light distribution	s s	super spot	(X)	lumen (luminous flux)
in	ndirect light distribution	*	lens	(₹	efficacy (lumens per watt)
a	asymmetric light distribution	8	lens pack	UGR	Unified Glare Rating (UGR) range from 5-40
a	aura light distribution	0	shine ring	€	marine grade (AISI 316 stainless steel)
ℴ ro	ound wall or ceiling cut-out	\odot	integrated shine ring with diffuser	3	walk on
△ so	square wall or ceiling cut-out		free individual colors 01-29	②	drive on
€ th	he supplied jig specifies the cutout dimensions	0	individual colors: 00 (free of charge), 01-25 (extra charge)	OSC	Dark Sky Compliance
O+.→ m	ninimum distance (meters) lamp - object	♦	luminaire part to be colored (F1)	Ġ	Americans with Disabilities Act (less than 4" off the wall located between 27"-84" from floor)
<u></u> re	ecessed depth		luminaire part to be colored (F2)		lamp protected against explosion
<u></u> C€	eiling thickness in mm		luminaire part to be colored (F3)		blown glass using traditional methods by master glass blower
1 C6	eiling thickness selection		luminaire part to be colored (F4)		acoustic material
== (s	dimmable DP (phase), DV (0-10V), DD (dali), DS step-dim)	•	luminaire part to be colored (F5)		protection class I, protection insulation
in co	ncluded or excluded LED driver/transformer/ control gear		color of 3-circuit adaptor		protection class II, protection insulation
ひ se	separately switchable	\odot	indirect diffuser		ETL Certified to UL and CSA Standards
**// se	sensor	0	direct diffuser	։ (Մ) us	UL Certified to UL and CSA Standards
€ re	emote control	0	ball-proof (upon request)	(B)	CSA Certified to UL and CSA Standards
J av	available upon request	9	accessory	\mathbf{Z}	Certified for North American Standards

IP RATING

IP20	protected against ingress of solid bodies greater than 12.5mm (finger)
IP33	protected against ingress of solid bodies greater than 2.5mm protected against sprays of water up to 60 degrees from the vertical (rain)
IP40	protected against ingress of solid bodies greater than 1mm (wire) no protection against the ingress of moisture
IP43	protected against ingress of solid bodies greater than 1mm (wire) protected against sprays of water up to 60 degrees from the vertical (rain)
IP44	protected against ingress of solid bodies greater than 1mm (wire) protected against water splashed from all directions
IP54	protected against limited ingress of dust (wet rooms/covered outdoor areas) protected against water splashed from all directions
IP65	protected against ingress of dust protected against jets of water
IP66	protected against ingress of dust protected against powerful jets of water or heavy seas
IP67	protected against ingress of dust protected against immersion of water between 15cm - 1m for 30 minutes
IP68	protected against ingress of dust protected against immersion of water under pressure for long periods

IK RATING

above the surface)

100000	288 (400 C) - 26 5 (100 C) - 26 5 (
IK02	protected against 0.2 joules impact (equivalent to 0.25kg mass dropped from 80mm above the surface)
ІКОЗ	protected against 0.35 joules impact (equivalent to 0.25kg mass dropped from 140mm above the surface)
IK04	protected against 0.5 joules impact (equivalent to 0.25kg mass dropped from 200mm above the surface)
IK05	protected against 0.7 joules impact (equivalent to 0.25kg mass dropped from 280mm above the surface)
IK06	protected against 1 joules impact (equivalent to 0.25kg mass dropped from 400mm above the surface)
IK07	protected against 2 joules impact (equivalent to 0.5kg mass dropped from 400mm above the surface) $$
IK08	protected against 5 joules impact (equivalent to 1.7kg mass dropped from 300mm above the surface)
IK09	protected against 10 joules impact (equivalent to 5.0kg mass dropped from 200mm above the surface)

protected against 20 joules impact (equivalent to 5.0kg mass dropped from 400mm above the surface)

protected against 0.14 joules impact (equivalent to 0.25kg mass dropped from 56mm